

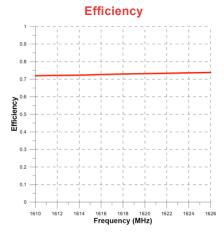


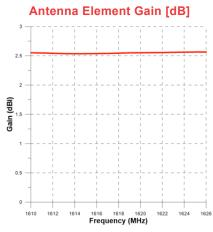
## **Description**

The M1621HCT-LP-SM is a high performance low profile antenna designed for the Iridium SFX/RUDICS/SBD network, and built on proprietary Maxtena Helicore® Technology. The Helicore® technology provides exceptional pattern control, polarization purity and high efficiency in a very rugged and compact form factor. The omnidirectional antenna pattern allows this antenna to be easily installed in any location. This antenna is designed to work with both Iridium voice and data modems including Iridium 9601, 9602N, 9603N, 9523N, 9522B and 9770 SFX. The antenna features a TNC connector and is design to be through hole mounted onto any surface. Optional mounting brackets for easy installation are available. The antenna is IP66 rated and optimized for harsh environments on both land and maritime applications.



Parameter	Specification
Frequency	1616 - 1626 MHz
Polarization	RHCP
Antenna Element Peak Gain	2.5 dBic (typical)
Peak Efficiency	73%
Beamwidth	147°
VSWR	2.0:1
Impedance	50 Ω







#### **Features**

- Iridium SFX 9770 compliant
- · IP66 and ROHS compliant
- · Ground plane independent
- High gain & low axial ratio
- · Through hole mount
- · Low profile

### **Applications**

- Vehicle and fleet tracking
- Military & security
- Asset tracking
- IoT
- High quality voice applications
- · Maritime industries
- UAV/Drones
- · Navigation devices
- Mining equipment
- LBS & M2M applications
- · Data streaming



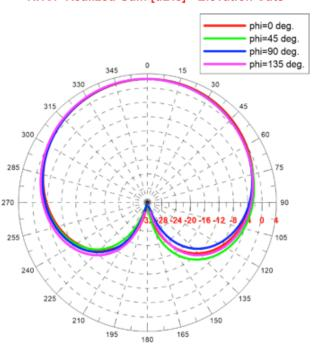
## **Radiation Specifications**

#### Iridium Radiation Patterns

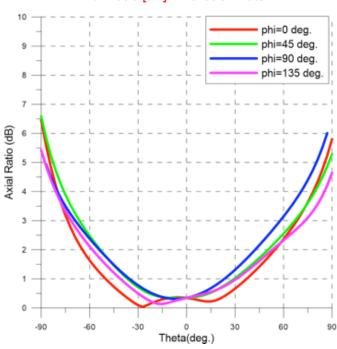
Maxtena's M1621HCT-LP-SM has unique features that make it the best option for high-accuracy Iridium applications.

- 1. Highly symmetric radiation pattern guarantees there will be no direction of weak reception or blind spots.
- 2. A 147 degree beamwidth ensures excellent hemisperical coverage.

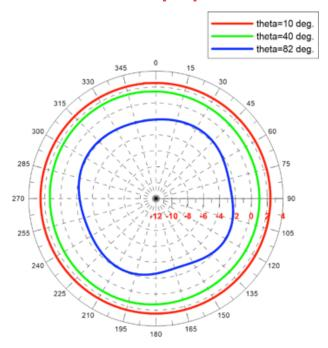
# RHCP Realized Gain [dBic] - Elevation Cuts



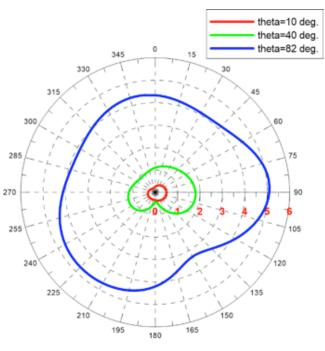
### Axial Ratio [dB] - Elevation Cuts



## RHCP RealizedGain [dBic] - Azimuth Cuts



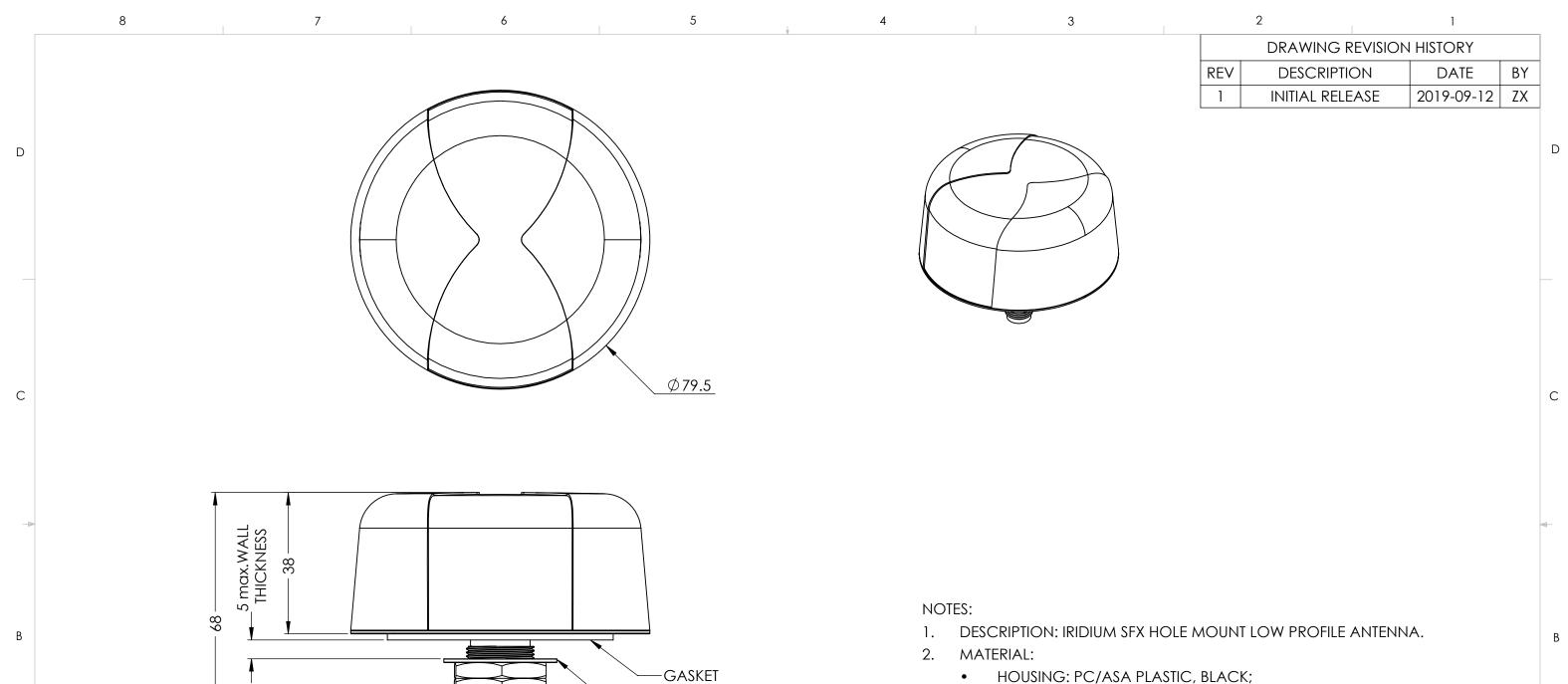
# Axial Ratio [dB] - Azimuth Cuts





Mechanical Specification								
Overall Dimensions	38 mm (height) x 79.5 mm (diameter)							
Weight	125 g							
Operating Temperature	from -40°C to 85°C							
RF Connector	TNC							
Environmental	IP66 and RoHS Compliant							
Attachement Method	19 mm through hole mount							





- HOUSING: PC/ASA PLASTIC, BLACK;
- BASE: ALUMINUM.
- 3. ATTACHMENT METHOD: THROUGH HOLE (M18 X 1 THREAD)
- CONNECTOR: TNC FEMALE
- WATERPROOF RATE: IP67

CONFIGURATION: 100-00101-01			UNLESS OTHERWISE SPECIFIED:		NAME DATE		MAXTENA, INC					
				TOLERANCES: FRACTIONAL± ANGULAR: MACH ± .5° BEND ± INTEGER ± 1	DRAWN	ZX	2019-09-12		MA			
					CHECKED			TITLE:	100-00101-01			
					ENG APPR.	NPC	2019-09-12		IC			
					ONE PLACE DECIMAL ± 1.0 TWO PLACE DECIMAL ± .50	MFG APPR.				111	21HCT-LP-SM	
ITEM 100-00101-01 REVISION HISTORY			INTERPRET GEOMETRIC TOLERANCING PER:	Q.A.				74110	-111C1-L1 -3/VI			
REV	DESCRIPTION	DATE BY				CAD MAINTAINED. CHANGES SHALL BE			SIZE	DWG. NO.		REV
1	INITIAL RELEASE	2019-05-15 ZX			THIRD ANGLE PROJECTION	INCORPORATED BY THE DESIGN ACTIVITY.			В	117-00276-01		
PROPRIETARY AND CONFIDENTIAL  THE INFORMATION CONTAINED IN THIS DRAWING IS THE SOLE PROPERTY OF MAXTENA, INC. ANY REPRODUCTION IN PART OR AS A WHOLE WITHOUT THE WRITTEN PERMISSION OF MAXTENA, INC IS PROHIBITED.				DO NOT SCALE DRAWING	INE DESIGN ACT		CIIVIII.	CAG	E CODE: 5KQH7	SCALE: NONE	SHEET 1 OF 1	
	0	7		5	4			2		2		1

-M18 WASHER

-2 X M18 NUT

TNC CONNECTOR